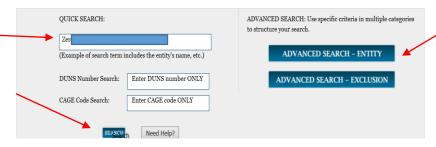
Instructions for Verifying a Vendor has not been Debarred or Suspended



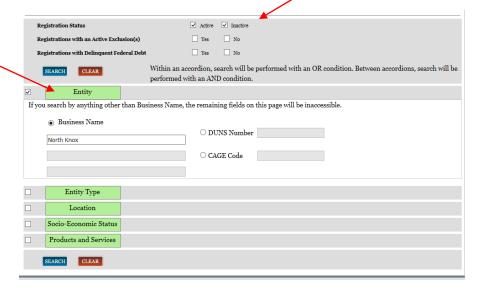
Go to the sam.gov website and select the Search Records Tab.




In the search bars type in the Entity name or using an exclusion search term, Duns number (DUNs) and/or the Entity Commercial and Government Entity (CAGE) code. You can only use one search bar at a time to search for records. Individuals are not assigned a DUNs number or CAGE code. When checking for a debarred individual, conduct the search by typing the name in the top bar.

Click "SEARCH" to retrieve a list of results.

If no results are obtained, use the Advanced Search.



Check in the Inactive Registration Status and Entity buttons. Enter the Business Name. If no results are obtained, enter a variation of the spelling.



Entities with "Exclusion" listed in purple are currently debarred, while those labeled "Entity" in green do not have exclusions. If an individual or entity is debarred, the University will not be able to conduct business with them. Select the VIEW DETAILS button and print the details of the record.

If the vendor does not have exclusions (the vendor is in green) ,please include a copy of the print out with the purchase order or invoice. If the vendor does have exclusions (in purple), the federal grant will not allow the University to do business with this vendor.